THE CURRENT JOB OUTLOOK

A , X, A ,

1 1 1 *1* y Gregory DeFreit s $\frac{2}{in}$ 1 $\frac{1}{c}$ à l c 🖌 i in i 🛶 ίn $\int \frac{1}{\sqrt{2}} n + \int \frac{1}{\sqrt{2}} d$ 'n n____₹ ÿn ťn inc 1 У у 3 уз c n Α ζ 🤰 🦒

$$c | \vec{n}_{c} | = 0 c | \vec{n}_{c$$

Regional Job Trends

у

Pay and Poverty $\int_{\mathcal{L}_{i}} L_{i} = \int_{\mathcal{L}_{i}} L_{i} = \int_{\mathcal{L}$ M_{μ}^{2} n i = i n, i = i n - 2n (y'), (y,n), (z',n), (z',nn y in inc acan

Tax Cuts, Minimum Wages and Union Rights

_2. ίn n_i n ί Э Oakwood Healthcare c_i i n b $d\vec{n}$ 2 n _دn 🚽 ÿ n 3 y inc 1 in Ъ ni n n 1 n nz n L ini∡ n n 1 6 'n ίn n ί n Acc in i Ci ίn y i y i ny n ίC C] y n n z Э ίn כ Ľ Ċ nn_i п V 2. c_i i n c n q n b ň CI n n _in **7** n à b 1 n n_ n íŊ ÿ y Ъ У 🚽 5 n 🔫 Μ c ini₄ n ί n n y с n 2 22 i n i cc $n_i n \mid n$ n₄n c n с i 1 ...i 31 í. n n с , ia 🖌 n n, 'n с 3 i, i n i $n_i n_i \overline{n} n n n_i n_i$ in yl c_tn _in c n n đ ١

Gregory DeFreit s is Professor of Econo ics t $4 \overline{o} f \overline{s} t r$ ni ersity Director of its L or t dies Progr nd Director Center for the t dy of L or nd De ocr cy

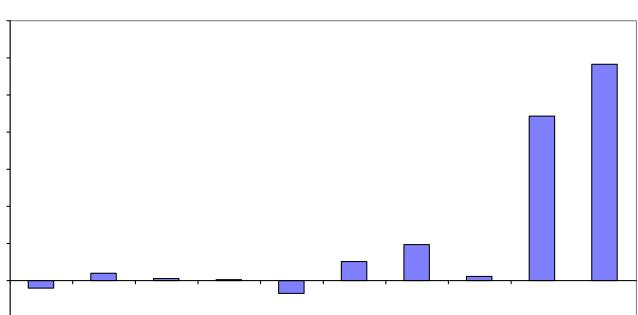


Figure 1 NYC Job Growth by Industry: June 2005– June 2006 (in thousands of jobs, and percent change)

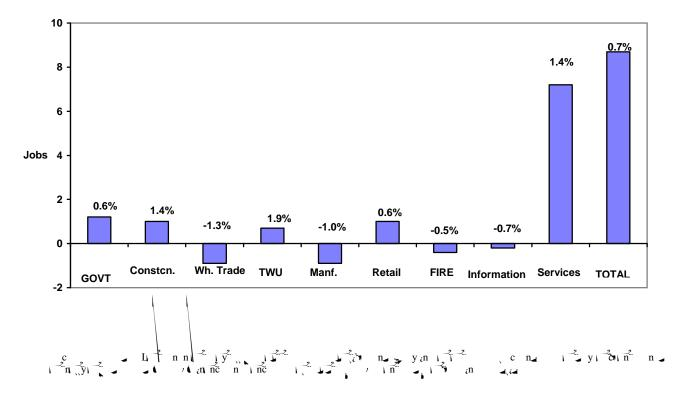



Figure 2 Long Island Job Growth by Industry: June 2005– June 2006 (in thousands of jobs, and percent change)

 Table 1

 Number of Nonfarm Jobs (in thousands) by Place of Work: 2000-2006



$$O = Onc A | \frac{1}{n} = A_{in} | \frac{1}{2} = Onc A | \frac{1}{n} = A_{in} | \frac{1}{2} = Onc A | \frac{1}{n} = A_{in} | \frac{1}{n} = Onc A | \frac{1}{n} = A_{in} | \frac{1}{n} = Onc A | \frac{1}{n} = A_{in} | \frac{1}{n} = Onc A | \frac{1}{n} = A_{in} | \frac{1}{n} = Onc A | \frac{1}{n} = A_{in} | \frac{1}{n} = Onc A | \frac{1}{n} = A_{in} | \frac{1}{n} = Onc A | \frac{1}{n} = A_{in} | \frac{1}{n} = Onc A | \frac{1}{n} = A_{in} | \frac{1}{n} | \frac{1}{n} = A_{in} | \frac{1}{n} | \frac{1}{n}$$